<u>Diary dates</u> PE days: Wednesday (inside) Forest School day: Thursday Book change days: Wednesday - Year 2 Wednesday - Year 1 Friday - library books (Y1 and Y2)

<u>Maths - Year 1</u>

This half term, we will focus on:

- Using the words 'heavier' and 'lighter'.
 - Measuring and comparing mass.
- Using the words 'full' and 'empty'.
- Measuring and comparing capacity.
 - Counting in 2s, 5s and 10s.
 - Adding equal groups.
 - Making arrays.
 - Sharing.
- Recognising half of objects and shapes.
 - Finding half of a quantity.
- Recognising quarters of objects and shapes.
 - Finding quarters of a quantity.

<u>Maths - Year 2</u>

This half term, we will focus on:

- Finding half of numbers and shapes.
- Finding a quarter of numbers and shapes.
- Finding a third of numbers and shapes.
 - Finding $\frac{3}{4}$ of numbers and shapes.
- Telling the time to o'clock and half past.
 - Telling the time to quarter past and quarter to.
 - Telling the time to 5 minutes.
- Understanding how many hours are in a day and how many minutes are in an hour.

1/2 Summer 1 newsletter

<u>English</u> We will create our own story books inspired by our favourite stories.

Year 1 will focus on:

-Sequencing several sentences to form a narrative. - Joining words and clauses with 'and'. -Application of taught phonics. -Developing consistency with letter formation.

-Writing for sustained periods of time. -Reading writing out loud to proof read. -Ensuring that all sentences contain capital letters and the correct punctuation (full stops, question marks, exclamation marks).

Year 2 will focus on:

- Using the past tense correctly.
- Using the conjunctions and, or, but.
- Using the conjunctions when, if, because.
 - Making simple edits and revisions to correct mistakes and to make improvements.
 - Using commas between adjectives.
- Adding suffixes to words (ment, ness, ful, less, ly).
 - Developing consistency with joining letters.

<u>What can we do at home?</u> Read lots of stories to your child. Listen to your child read as much as possible. Please remember to sign reading diaries to earn raffle tickets. Look through this half term's knowledge organisers. Do one homework task each week and upload to Dojo.

History

We will answer the following questions: What makes someone 'significant'? What are human rights? Why is Nelson Mandela remembered? How did Rosa parks and Martin Luther King stand up for black people's rights? How does Malala Yousafzai fight for girls' rights? How did the above people make a difference?

Art

We will be looking at the work of Gaudi. We will create clay tiles and use printing techniques to add colour and patterns to the tiles.

<u>PSHE</u>

During PSHE lessons, we will learn about dental hygiene: what this is and why it is important. We will also learn how to use search engines safety (internet safety).

<u>Science</u>

This term's science unit is 'Animals including humans'. We will look at different types of animals, the food that different animals eat, and how animals and humans develop over time (life cycles).

RE

We will focus on the following questions:

- What is special about our world?
- What can we learn from religions when deciding what is right and wrong?
 - What matters most to Christians?

<u>1/2 GE Summer 1 homework</u>

Please complete one task per week and upload a photo or video to Dojo.

Writing task

Create a list of different settings (places) that a story could have and a list of problems that could happen in a story. You could use your school story books or any books that you have at home to help with this!

Maths task

Year 1: Choose a range of different containers (such as cups, buckets, jugs) and fill them with water. Order them from least amount of water to most amount of water.

Year 2: Create a diary for a day to show what you did at different times (example: I woke up at 7 o'clock. I had my breakfast at half past 8. I went to the park at quarter past 11).

Y2 children should use TTRS regularly this term as we will be focusing on times-tables in school this term.

Science task

Research an animal of your choice and create a list cycle to show how that animal grows and changes.

History task

Use books or the internet to research one of the following people. Create a fact file, poster or video to teach the class about your chosen person.

> -Nelson Mandela -Rosa Parks Martin Luther King - Malala Yousafzai

PSHE task

Create a set of instructions to show how to take care of your teeth. You could write the instructions, draw pictures, or create a video.

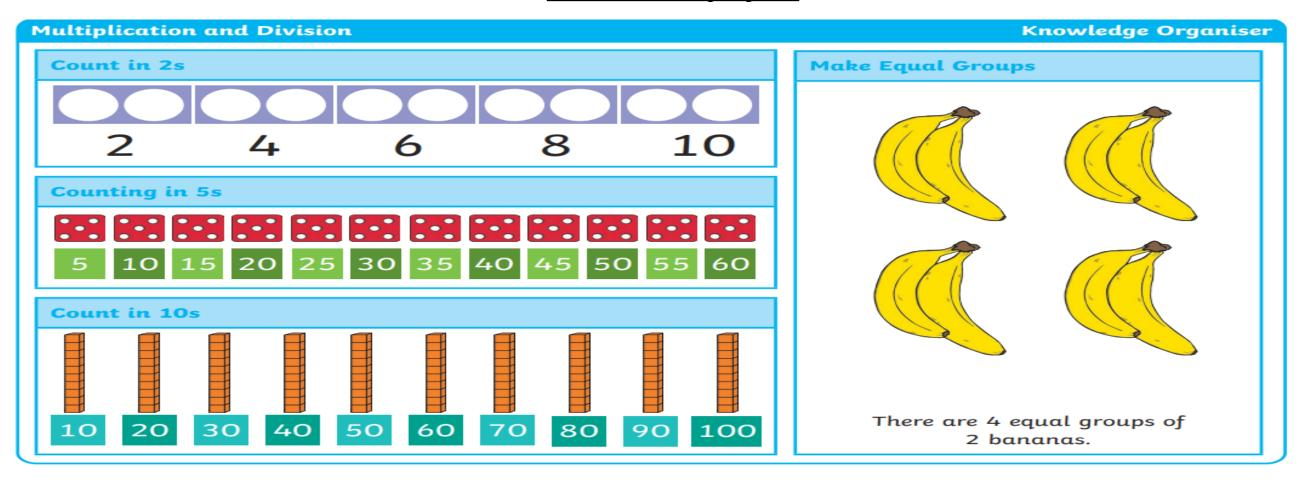
Art task

Go outside and sketch a detailed picture of a building that you see. You could choose any building - try to be creative! Think about how you could use colour to add detail to your sketch.



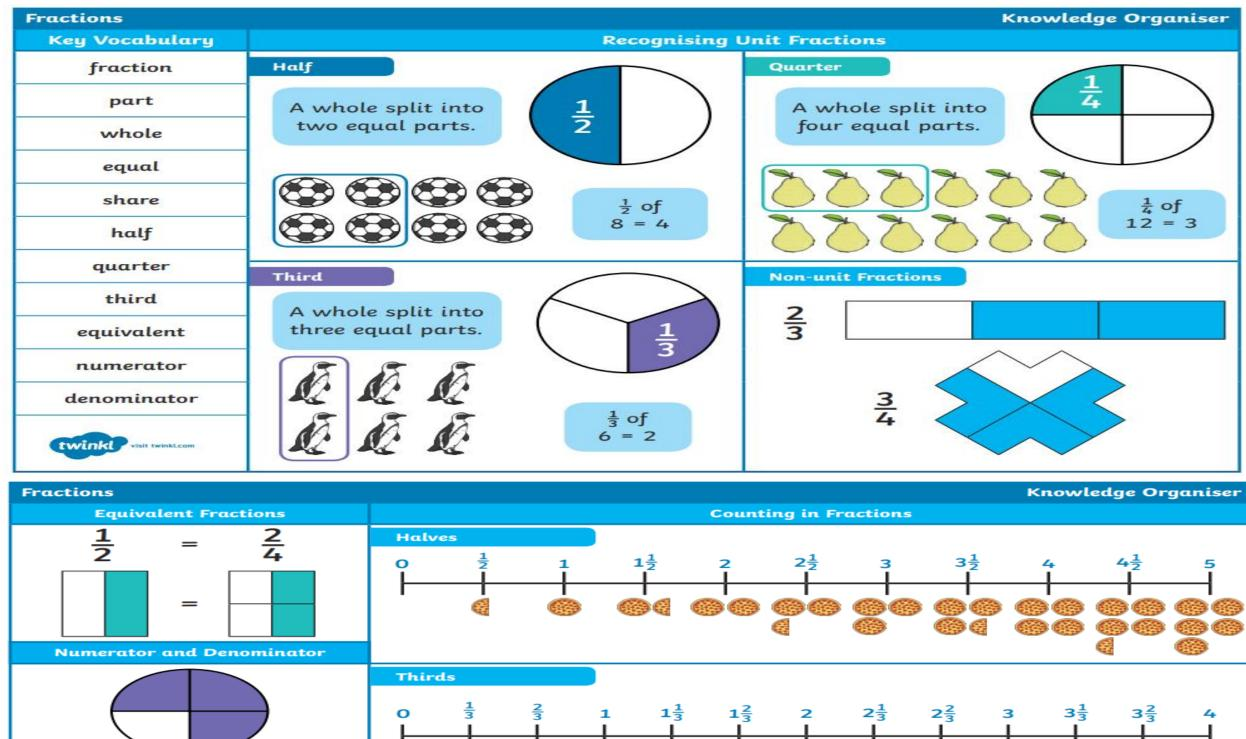


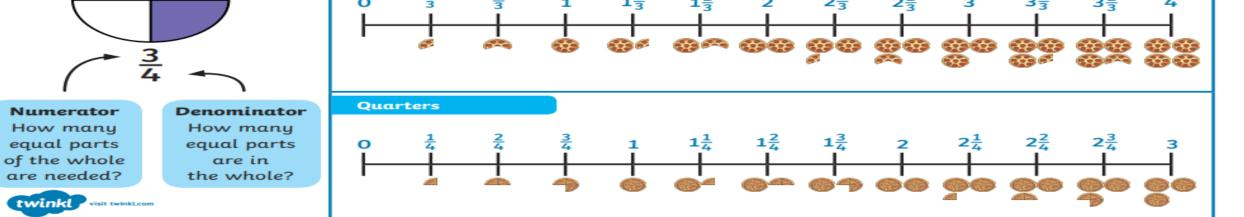
Year 1 maths knowledge organiser



Multiplication and Division Knowledge Organiser **Add Equal Groups** Make Doubles **Make Arrays** 7339 (7339) (7339) (7339) (7339) (7330) (7330) (7330) 6200 double 1 is 2 1 + 1 = 2(2300) 6339 6339 6339 7339 7339 7339 7339 7339 4 rows of 5 = 20 cookies 2 + 2 + 2 + 2 = 8 apples 5 columns of 4 = 20 cookies double 5 is 10 5 + 5 = 10**Group Equally** Share Equally Put the socks into groups of 2. Share the buns equally between the 2 plates.

Year 2 maths knowledge organiser





History knowledge organiser

History Year 2 Unit 3: People Who Made a Difference Knowledge organiser Mastery Marcus Rashford Some aims of the Universal is a footballer **Declaration of Human Rights** who campaigns (UDHR) were to make sure that: to end child the law treats us all fairly • poverty in we all have a right to education. • the UK. Malala Yousafzai campaigns for girls' education. • In 2012, she was shot by the Taliban in Pakistan for speaking up against inequality. Malala started the Malala Fund to help girls have USA equal opportunities. Pakistan In 1950s USA, . segregation treated black Apartheid treated black South Africa people unfairly. people in South Africa Rosa Parks and unfairly. Dr Martin Nelson Mandela fought • Luther King Jr apartheid. campaigned to He became the first black • end segregation. president of South Africa.

Word	Definition	
apartheid	The political policy that used to be practised in South Africa of keeping people of different races apart.	
campaign	A planned series of actions, especially to get someone to support you or become interested in something.	
civil rights	The rights of citizens, especially to have freedom, equality, and the right to vote.	
equality	Being equal.	
human rights	Rights that all humans are born with that serve basic needs.	
important	Having great effect, value, authority, or influence.	
inequality	Not being equal.	
leader	Someone who leads or is in charge.	
opportunity	A good time or chance to do something.	
poverty	Being poor.	

Word	Definition	
president	The head of a country that is a republic.	
protest	A statement or action that shows that you disapprove of something.	
punished	To receive a penalty.	
racism	Discrimination against or hostility towards people of other races.	
segregation	When people of different races or religions are kept apart and made to live separately.	
significant	Having a meaning or importance.	
Taliban	Political Islamic group that came to power in the mid-1990s in Afghanistan.	
target	Something that you aim at to try and hit or reach.	
Universal Declaration of Human Rights	The first international document that outlined the rights that everyone has.	

Animals Including Humans

Year 2

Key Vocabulary		Some ani
adult	A <mark>f</mark> ully grown animal or plant.	
develop	To grow bigger and become stronger.	Some anii hatch froi
life cycle	The changes living things go through to become an adult.	
offspring	The child of an animal.	
young	Offspring that has not reached adulthood.	Both of th develop in
live young	Offspring that has not hatched from an egg.	
	inimals change as they go e different stages of their	adult

life cycle and grow into adults.

Some animals give birth to live young.




Some animals lay eggs which the **young** hatch from.



Both of these types of **young** then **develop** into **adults**.

Some offspring look like their adult when they are born.





Some **offspring** do not look like their **adult** when they are born.



